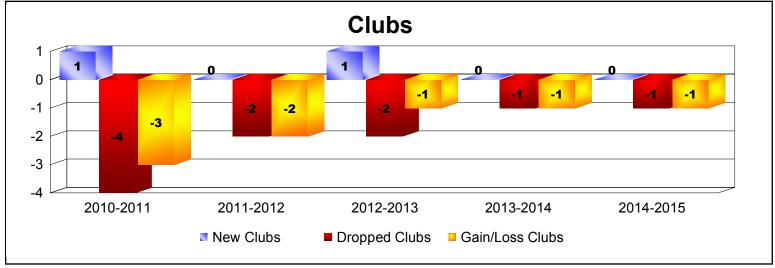
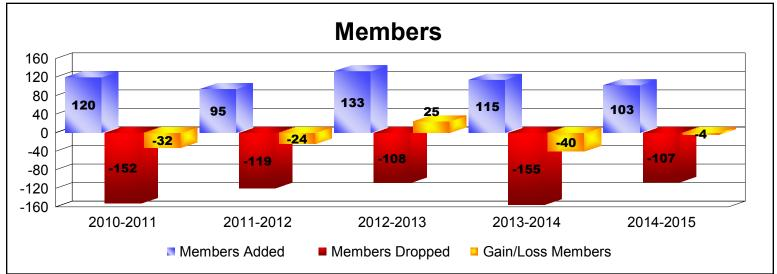
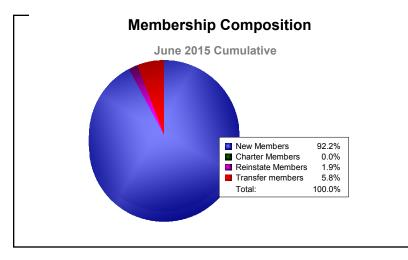
District 14 B

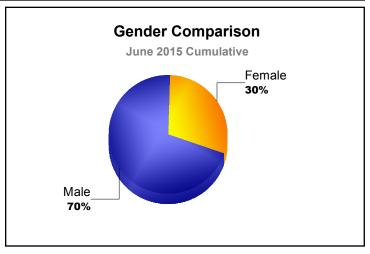
As of June 2015 Cumulative

Year	New Clubs	Dropped Clubs	Gain/ Loss Clubs	New Members	Charter Members	Reinstate Members	Transfer Members	Total Member Added	Total Members Dropped	Gain/ Loss Members
2010-2011	1	-4	-3	74	24	11	11	120	-152	-32
2011-2012	0	-2	-2	87	6	0	2	95	-119	-24
2012-2013	1	-2	-1	88	35	3	7	133	-108	25
2013-2014	0	-1	-1	79	3	31	2	115	-155	-40
2014-2015	0	-1	-1	95	0	2	6	103	-107	-4
Average	0	-2	-2	85	14	9	6	113	-128	-15









MBR0065 Page 1 of 1 7/23/2015 9:11:57AM